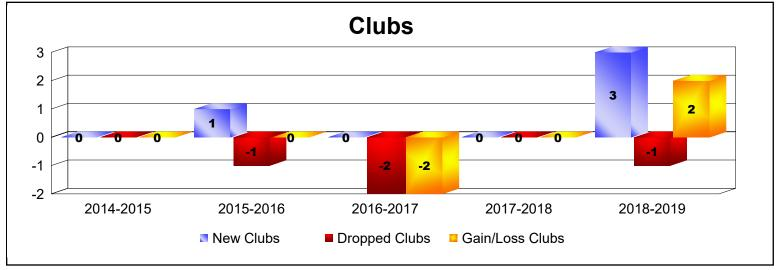
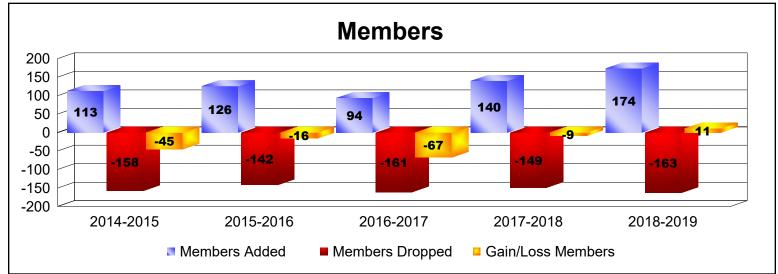
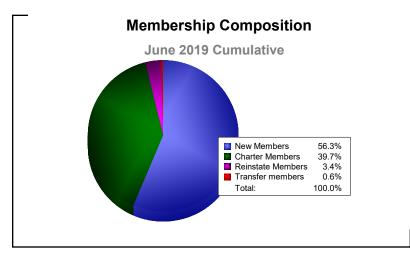
District 14 T

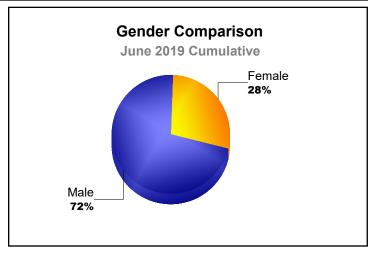
As of June 2019 Cumulative

Year	New Clubs	Dropped Clubs	Gain/ Loss Clubs	New Members	Charter Members	Reinstate Members	Transfer Members	Total Member Added	Total Members Dropped	Gain/ Loss Members
2014-2015	0	0	0	98	2	4	9	113	-158	-45
2015-2016	1	-1	0	71	37	2	16	126	-142	-16
2016-2017	0	-2	-2	90	2	1	1	94	-161	-67
2017-2018	0	0	0	126	4	3	7	140	-149	-9
2018-2019	3	-1	2	98	69	6	1	174	-163	11
Average	1	-1	0	97	23	3	7	129	-155	-25









MBR0065 Page 1 of 1 10/23/2019 1:29:16PM